

Ultimate Garden Cheat Sheet Hey there! This is fantastic!

Our veggie planting cheat sheet is going to give you the tools you need to know exactly how far apart to plant your plants for maximum production, how much you can expect to harvest, our favorite varieties (so you know you're growing a winner) *and more...*

So let's dive right in.

GUIDE TO UNDERSTANDING THE CHEAT SHEET:

Direct Seeding vs Transplanting: Direct seeding is when you plant your seeds directly into the ground in your garden. Transplanting is when you seed your plants indoors in a soil block or plug tray and then transplant them into your garden later.

You'll notice we like to transplant a LOT of what we grow. It gives a more sure harvest and uses the garden space more efficiently. But some things are easiest when sown directly into the ground.

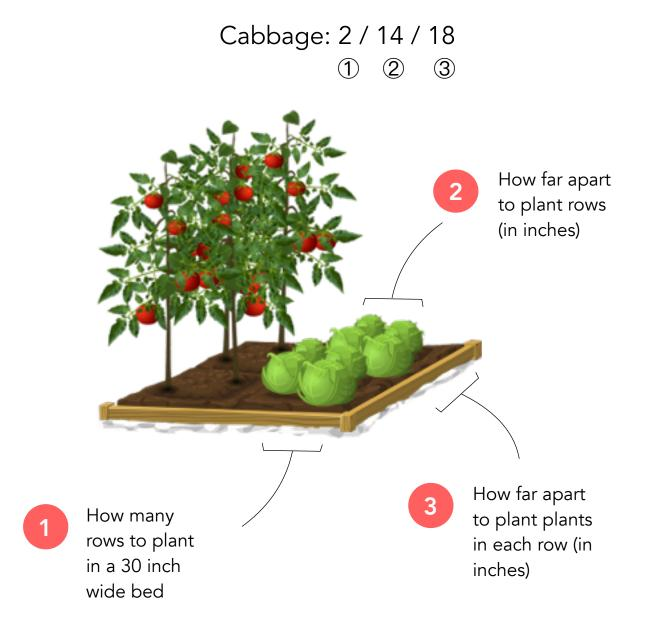
The crops we like to direct seed are labeled: DS

The crops we like to transplant are labeled: T

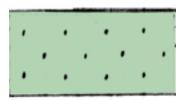


Spacing Guide: We use a very simple spacing guide for maximum production in your garden. But first make note that our spacing recommendations are designed for growing in a 30 inch wide garden bed. We then use three numbers to define the spacing used for each crop (ex. 2/14/18). Here's how the three numbers work:

1st number shows how many rows to plant in the 30 inch bed 2nd number represents how many inches apart to space the rows 3rd number represents how many inches apart to plant your plants



NOTE: The rows of plants in each bed should be staggered like in this diagram where there are three rows staggered with each other:



Expected Harvest: This is about how much food you can expect to harvest from each crop based on how much you can grow in 100 feet of a 30 inch wide bed.

Seeding Tips: We share some seeding tips on when to plant each crop or if you can plant multiple times during the year for a longer harvesting time.

Favorite Varieties: Looking through a catalog with hundreds of options can sometimes be overwhelming. These are some varieties that have performed well for us here in the hot, humid southeast. Stick to one of our favorites and you can know you're growing a winner and save the stress of trying to figure it out yourself! Disclaimer: Differences in seasons can cause a particular variety that did very well last year to do poorly this year. We will often hedge our bets by planting several different varieties of a crop. In addition, new varieties are always appearing in catalogues as other varieties are being dropped and we are always trying varieties we hadn't tried in the past.



Сгор	Direct Seed or Transplant	Spacing Guide	Expected Harvest (100 ft of bed)	Seeding Tips	Favorite Varieties
Dried Beans	DS	2/14/4	-		Pinkeye Purple Hull, Iron and Clay (also makes a good cover crop)
Green Beans	DS	2/14/4	60lb/week	Every 2 weeks for a continuous harvest	Snap - Jade, Strike Pole - Kentucky Wonder
Beets	DS or T (2-3 seeds per block)	DS - 3/10/1 thin to 3 inches T - 3/10/6	160 bunches (3-5 beets/ bunch)	Up to 6 seedings three weeks apart, spring and late summer	Red - Merlin, Ace Yellow - Touchstone Gold Chioggia - Guardsmark
Broccoli	Т	2/14/18	120 heads	Spring and fall. One or two seedings each season	De Cicco, Waltham, Belstar, Batavia, Fiesta
Cabbage	Т	2/14/18	120 heads	Spring and fall. One or two seedings each season	Fresh - Famosa, Farao, Red Express, Golden Acre Storage - Impala, Deadon
Carrots	DS	6/4/0.5 thin to 1.25"	180 bunches, 8-12 carrots/ bunch	Seed every 2-3 weeks spring and fall	Orange - Yaya, Napoli, Bolero Colored - White Satin, Yellowstone, Purple 68
Cauliflower	Т	2/14/18	120 heads	Spring and fall. One or two seedings each season	Skywalker, Snowball, Veronica (Romansco)
Chard	Т	3/10/12	150 bunches/ week. Assume 1 bunch per 2 plants, every 2 weeks	2 seedings (early spring and mid to late summer if your summers are hot. If they are cool you could add a late spring seeding for a summer crop).	Rainbow, Fordhook Giant
Collard	Т	2/14/18	Assume 1 bunch per 2 plants, every 2 weeks	2 seedings (early spring and mid to late summer if your summers are hot. If they are cool you could add a late spring seeding for a summer crop).	Champion

Сгор	Direct Seed or Transplant	Spacing Guide	Expected Harvest (100 ft of bed)	Seeding Tips	Favorite Varieties
Corn	DS	2/14/12	8 dozen ears	Must be grown in blocks at least 4 rows wide and an equal distance in length for proper pollination. Succession plantings 2-3 weeks apart for a steady supply	Silver Queen, Popcorn
Cucumbers	т	1 row, 18 inches between plants	Assume 5-10 cucumbers/ plant	2 seedings, early spring and mid summer. If disease and pest pressure are high, do a seeding every month	Marketmore, Corinto, Lemon
Eggplant	Т	1 row, 18 inches between plants	65 eggplant/ week	1 or 2 seedings, early spring and late spring	Black Beauty, Nubia, Traviata, Gretel, Hansel, Fairy Tale
Kale	Т	3/10/12	150 bunches/ week. Assume 1 bunch per 2 plants, every 2 weeks	2 seedings (early spring and mid to late summer if your summers are hot. If they are cool you could add a late spring seeding for a summer crop).	Ripper, Lacinato, Siberian, Red & White Russian, Curly Roja
Romaine Lettuce	Т	3/10/12 for large heads 4/8/6 for mini heads	250 large heads or 800 mini heads	Seed every two weeks	Green Large - Ridgeline, Holon, Green Towers, Coastal Star, Jericho Green Mini - Ansar, Dragoon Red Large - Rouge d'Hiver Red Mini - Breen, Pomogranate Crunch, Truchas
Leaf Lettuce	Т	3/10/12	250 heads	Seed every two weeks	Green - Black Seeded Simpson, Waldmann's, Lettony, Bergam's Green, Muir, Nevada Red - Vulcan, New Red Fire, Red Sails, Magenta

Сгор	Direct Seed or Transplant	Spacing Guide	Expected Harvest (100 ft of bed)	Seeding Tips	Favorite Varieties
Butterhead/ Bibb Lettuce	Т	3/10/12 for large heads 4/8/6 for mini heads	250 large heads or 800 mini heads	Seed every two weeks	Green Large - Nancy, Kweik Green Mini - Spretnak, Winter Density, Bambi Red Large - Red Cross, Skyphos, Alkindus, Roxy, Pirates Red Mini - Austral, Rhazes
Oakleaf Lettuce	т	3/10/12 for large heads 4/8/6 for mini heads	250 large heads or 800 mini heads	Seed every two weeks	Green Large - Panisse, Encino, Emerald Oak, Regal Oak Red Large - Oscarde For mini heads, use mini head spacing and harvest earlier than DTM.
Melons	т	1 row, 18 inches between plants	About 100 melons	Seed in the spring	Edens Gem (Rocky Ford), Halona, Arava, SunJewel, Trifecta
Onions	Т	3/10/10	420 lbs	5 seed/pot or block, thin to 3 plants	Bulb Onions - Candy, Valencia, Walla Walla Bunching (Scallions) - Evergreen Bulb onions are day- length sensitive. For more info see: http:// www.dixondalefarms.com/ onion_plant_daylengths
Peas	DS	1 row, 1/2" between seeds. Thin to 1 plant every 4 inches	272 lbs	2 seedings in spring, one month apart.For an overwinter cover crop, sow late summer-early fall.	Sugar Ann, Austrian Winter Pea (for a field pea, also a great overwinter cover crop)
Peppers	т	1 row, 9 inches between plants	120 peppers/ week. Assume 1 pepper/plant/ week	1 or 2 seedings, early spring and mid summer	Sweet - Corno di Toro, Carmen, Oranos, King Crimson Hot - Hungarian Hot Wax, Jalapeño

Сгор	Direct Seed or Transplant	Spacing Guide	Expected Harvest (100 ft of bed)	Seeding Tips	Favorite Varieties
Potatoes	DS	1 row, 12 inches apart in row	60-100 lbs	Seed 10 lbs for 80-100 feet of bed	White - Kennebec Yellow - Yukon Gold Red - Red La Soda, Purple Viking
Radishes	DS	6/6/0.5 thin to 1.25" Daikon, Nero Tondo, Watermelo n: 2/18/2 thin to 1 every 4 inches	300 bunches. 6-12 radishes/ bunch	4 seedings, 2 in spring, 3 weeks apart. 2 in late summer 6 weeks apart	Celesta, Cherry Belle, Pink Beauty, Purple Plum, D'Avignon (French Breakfast), White Beauty, Watermelon, Nero Tondo, Daikon
Sweet Potatoes	DS using plant slips	1 row, 12 inches apart in row	Expect at least 100 lbs	Plant in spring	Beauregard, Georgia Jets, Hatteras, O'Henry
Spinach	Т	4/6/6	Expect 75 lbs with 2-3 pickings	2 seedings in spring, 4 weeks apart. 2 in late summer, 2 weeks apart	Space, Corvair, Red Cardinal
Summer Squash	т	1 row, 24 inches between plants	Assume 5-10 squash/plant	3 plantings. 2 in spring 1 month apart. 1 in mid summer	Dunja, Yellow Crookneck, Y-Star, G-Star
Winter Squash	т	1 row, 24 inches between plants	Expect about 200 lbs	Seed in the spring	Butternut, Acorn, Baby Blue Hubbard, Delicata, Sugar Dumpling, Buttercup, Spaghetti, Crown Pumpkin, Kabocha
Tomatoes	Т	1 row, 18 inches between plants	Expect about 200-500 lbs	2 seedings at least 1 month apart	Slicing - Orange, Caiman (leaf mold resistance for hoop house), Big Dina, Moskovich, Cosmonaut, Volkay, Cherokee Purple Cherry - Sungold
Turnips	DS	5/6/0.5 thin to 1.25 inches	200 bunches of 3-4/bunch	3 seedings in spring, 2 weeks apart. 2 seedings in late summer, 3 weeks apart	Purple Top, Hakurei (Japanese Market)


BONUS! Our Favorite Companion Planting Infographic:

You asked, we listened! Now you can quickly see which veggies will do well grown together using our favorite <u>companion planting</u> <u>infographic</u> (click the link to view) from lovethegarden.com.



Did You See Our Seven Secrets Gardening Course?

Perfect Companion to the Ultimate Garden Cheat Sheet



Inside you'll learn:

- How to deal with some of the most common pests in the garden without using toxic chemicals
- A super simple technique to keep your garden weed free in just minutes a week
- How to prepare your garden beds without breaking your back
- How to grow more veggies in less space to increase your harvest size and get a bigger return from your garden
- And more...

Click Here for the Full Details